#### Kids Christian Prints


## HE IS RISEN

## **Activity Pack**





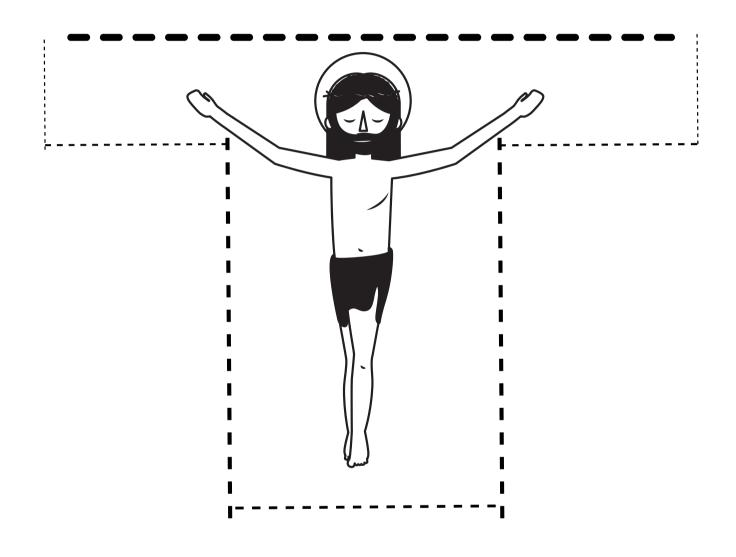
### Color and then cut on the dotted lines






0

Color and then cut on the dotted lines. Now pitin Jesus into the tomb cutout and slide him up and down to make him rise.






### Cut and paste the items to complete the scene.








## Complete the maze to help the Marys tell the disciples that Jesus has risen.




#### Color, cut and complete the puzzle!





Count each item, then tally them into the boxes below.



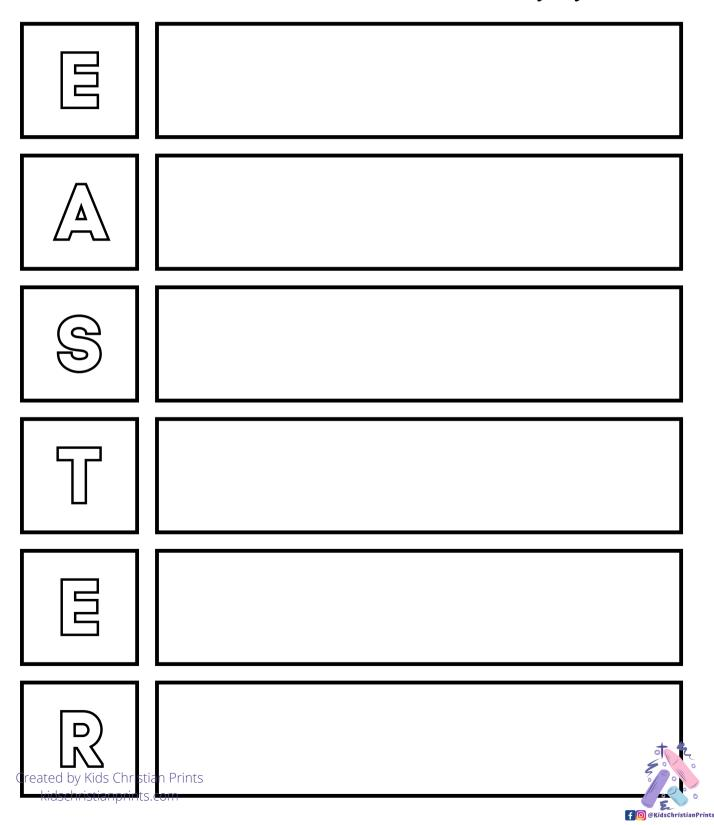
### Complete the word search below

r	j	е	S	u	S	а	У	f	q
a	n	<u>ත</u>	Ф		S	†	р	а	X
r	Φ	•	У	h	0		У	m	S
i	k	f	q	u	r	r	Φ	i	u
S	†	S	O	r	0	S	S		n
е	а	S	†	Ф	r	f	C	O	d
n	u	m	а	r	У	م	n	Z	а
С	h	0	O	0		а	†	Ф	У
†	9	9	u	а	r	d	u	m	h
Z	†	0	m	b	а	S	k	е	†

cross jesus angels sunday guard risen tomb holy mary easter



Write as many words as you can that start with the following letters. You can set a timer to make it more challenging.



#### Cut the events to paste in order

And behold, there was a great earthquake; for an angel of the Lord descended from heaven, and came and rolled back the stone from the door, and sat on it. Matthew 28:2



His countenance was like lightning, and his clothing as white as snow. And the guards shook for fear of him, and became like dead men. Matthew 28:3-4



Now after the Sabbath, as the first day of the week began to dawn, Mary Magdalene and the other Mary came to see the tomb. Matthew 28:1



...So they went out quickly from the tomb with fear and great joy, and ran to bring His disciples word. Matthew 28:7-8






But the angel answered and said to the women, "Do not be afraid, for I know that you seek Jesus who was crucified. He is not here; for He is risen, as He said. Come, see the place where the Lord lay. Matthew 28:5-6





### Paste the events in order





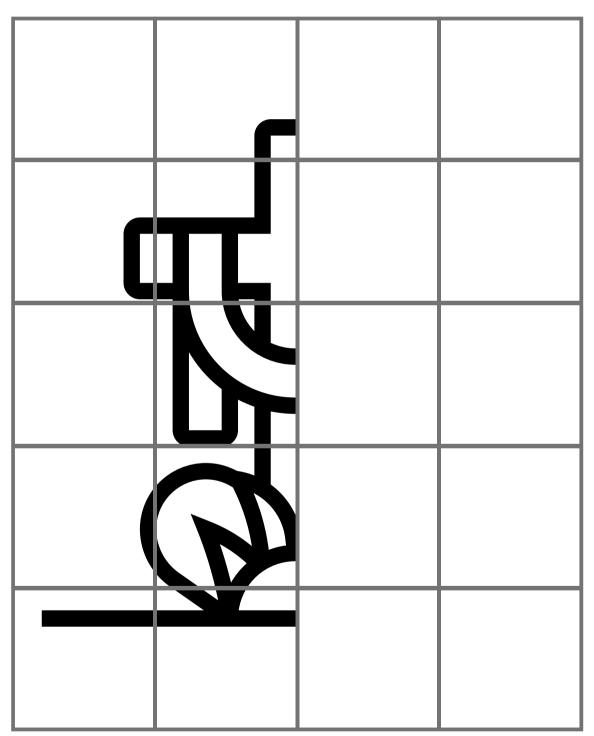
### Draw a circle around all the letter E's you see.








## Complete the other half of the cross image below





Continue the pattern by decorating the next egg in each row.



Open the Bible and find Matthew 28:6 to complete the verse.

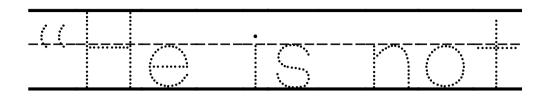
"He is not

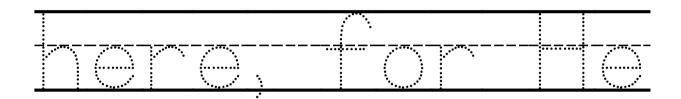
for He is

Matthew 28:6



### Trace the verse

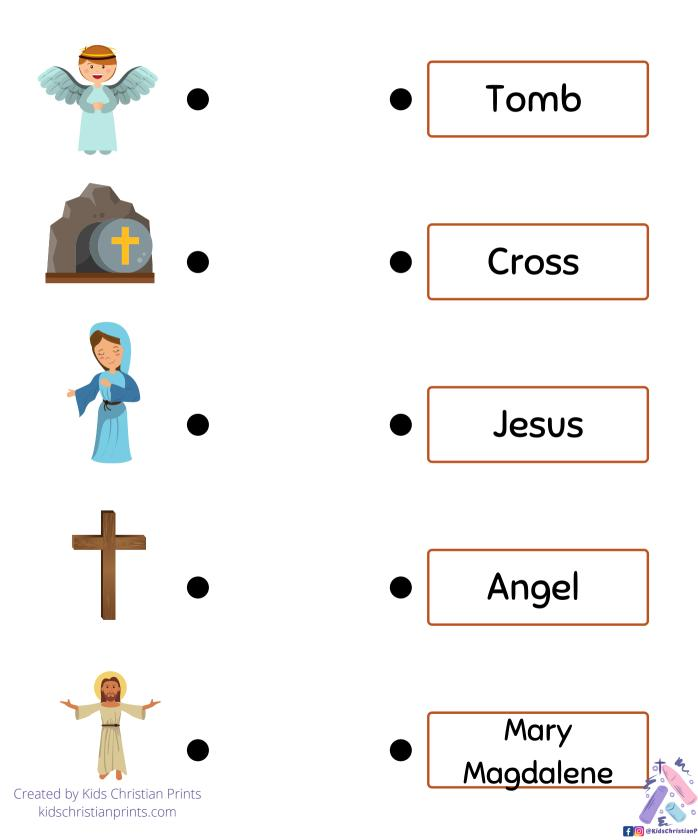








# Match the image with the right vocabulary word.



## Print, laminate, cut and enjoy this matching memory card game









Created by Kids Christian Prints kidschristianprints.com

## Print, laminate, cut and enjoy this matching memory card game









## Print, laminate, cut and enjoy this matching memory card game







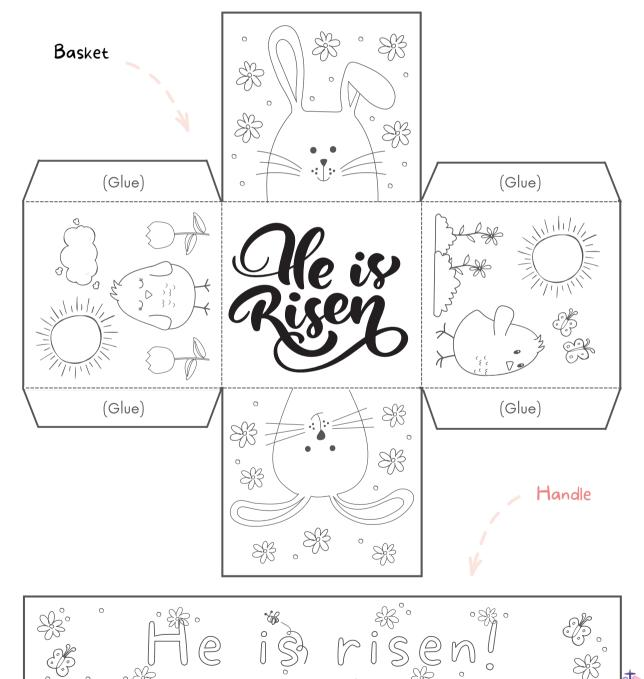


#### Make an Easter Basket!


- 1. Print this page on cardstock and color the drawings.
- 2. Cut the basket by following the solid lines.
- 3. Then, fold following the dotted lines.
- 4. Glue the sides of the basket together.
- 5. Then, staple the handle to the basket. (Be careful!)
- 6. Fill your basket with Easter goodies!



f @ @KidsChristianPrints



### Answer the following questions.



Help Mary magdelene and the other Mary go to the tomb. And then help them find the disciples to tell them the good news!

